## **SET LAUFEN PRO S**

## Countertop basin 81096.2

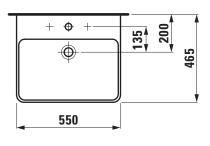


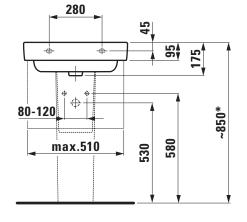


TECHNICAL DATA	
Order no.	81096.2
Certified to	EN 31
Dimensions	550 x 465 mm
Inside dimensions	
of the basin	510 x 303 mm
Specification	Charge 104 – 1 centre tap hole
Special specification	Charge 108 – 3 tap holes
	Charge 109 – without tap hole
	Charge 111 – 1 centre tap hole, without overflow
	Charge 112 – without tap holes, without overflow
	Charge 136 – 3 tap holes, distance 8 inches
	Charge 142 – without tap hole, without overflow
	and without open drain
	Charge 156 – 1 centre tap hole, without overflow
	and without open drain
	Charge 158 – 3 tap holes, without overflow
Weight	16,0 kg

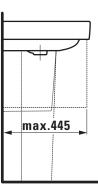
Accessories excl.	Siphon cover, order no. 81996.3	
	(3 tap holes not possible)	
	Pedestal, order no. 81996.2	
Mounting acc. excl.	Mounting set M10 x 140 mm,	
	order no. 89988.2	
Colours	see colour table	
SPECIFICATION TEXT		
Countertop basin LAUFEN PRO S, sanitary ceramic		
EN 31, dimensions 550 x 465 mm, angular		
1 centre tap hole		
Special feature: overflow channel glazed		
Further options / accessories: Surface refinement LCC (only white),		
3 tap holes, without tap holes, 1 tap hole without overflow, without tap		
holes and overflow, 3 tap holes distance 8 inches, without tap holes/		
overflow and open drain, 1 tap hole/without overflow and open drain,		
3 tap holes without overflow, siphon cover, pedestal, bathtubs, furniture		

## TECHNICAL DRAWINGS / S 1 : 20





Order no. 81096.2



\* = Effective height must be fixed according to the height of the pedestal.